

Portfolio Pension 4 Series W

Information is correct at 31 May 2024

FUND FACTS To achieve positive returns while managing the fund within its target risk level. Promotes environmental and social characteristics alongside other factors (Article 8 under the Sustainable Finance Disclosure Regulation) Investment Style Active & Passive Multi Strategy Size 303.5 million IRISH LIFE RISK LEVEL (IL)

IL5

IL₆

IL7

HIGHER RISK

FUND DESCRIPTION

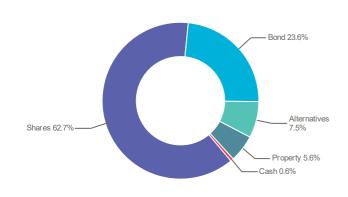
This fund is a mix of assets such as bonds, shares and property. It features several risk management strategies including those with a focus on sustainability. It may invest in cash from time to time.

This is a medium risk fund, which aims to have a moderate allocation to high risk assets such as shares and property. The fund manager monitors and rebalances the fund regularly and may change the mix over time.

Warning: If you invest in this product you may lose some or all of the money you invest.

ASSET ALLOCATION

LOWER RISK



SHARES	62.7%
Global Shares	48.2%
Global Low Volatility Shares	14.5%
BOND	23.6%
Corporate Bonds	12.0%
Emerging Market Bonds	7.8%
Global Aggregate Bonds	2.9%
Government Bonds	0.9%
ALTERNATIVES	7.5%
PROPERTY	5.6%
CASH	0.6%

TOP TEN SHARE HOLDINGS

STOCK NAME	% of FUND
MICROSOFT CORP	3.4%
APPLE INC	3.3%
NVIDIA CORP	3.1%
ALPHABET INC	1.6%
AMAZON.COM INC	1.5%
VISA INC	0.9%
MASTERCARD INC	0.8%
TAIWAN SEMICONDUCTOR MANUFACTURING	0.8%
META PLATFORMS INC	0.8%
HOME DEPOT INC (THE)	0.7%

RESPONSIBLE INVESTING

Our approach is making the difference today to deliver a better, more sustainable tomorrow.



For more information about our approach to Responsible Investment, please refer to:

https://www.ilim.com/responsible-investing/

The assets in this fund may be used for the purposes of securities lending in order to earn an additional return for the fund. While securities lending increases the level of risk within the fund it also provides an opportunity to increase the investment return. Part of this fund may borrow to invest in property. Non euro currency exposures may be fully or partly hedged back to euro to reduce foreign currency risk.

This fund is provided by Irish Life Assurance plc and is managed by Irish Life Investment Managers Limited.

Warning: This fund may be affected by changes in currency exchange rates.

SHARE SECTOR DISTRIBUTION

SECTOR	% of FUND
Information Technology	22.6%
Financials	16.3%
Health Care	12.9%
Consumer Discretionary	12.2%
Industrials	9.2%
Communication Services	6.2%
Consumer Staples	5.7%
Energy	4.7%
Materials	4.0%
Other	6.2%

RISK MANAGEMENT STRATEGIES



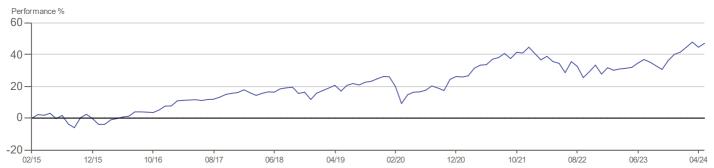
CALENDAR YEAR RETURN

	2018	2019	2020	2021	2022	2023	YTD
Fund	-3.86%	13.01%	0.00%	14.67%	-11.76%	9.74%	4.97%

PERFORMANCE AS AT 31/05/2024

	1 Month	3 Month	1 Year	3 Year p.a.	5 Year p.a.	Since Launch p.a.
Fund	1.72%	1.72%	11.55%	3.24%	4.67%	4.26%

CUMULATIVE PERFORMANCE



Fund returns are quoted before taxes and after a standard annual management charge of 0.99%. The fund management charge and product charges will vary depending on the terms and conditions of your contract.

Launch Date (for the series used in the above performance illustration) = 26 Feb 2015; YTD = year to date; p.a. = per annum

Source: Irish Life Investment Managers

Warning: Past performance is not a reliable guide to future performance.

Warning: The value of your investment may go down as well as up.

RESPONSIBLE INVESTING KEY CHARACTERISTICS

RESPONSIBLE INVESTMENT APPROACH


In line with the overall fund objective, the fund targets investment in strategies which help contribute to achieving its sustainability goals.

This involves selecting strategies which exclude or reduce exposure to companies with poorer sustainability characteristics and increasing exposure to companies with better sustainability characteristics. Sustainability characteristics are also considered in the selection of property and alternative

ESG RISK RATING

The Environmental, Social & Governance (ESG) Risk Rating measures the degree to which a company's economic value is at risk due to not considering ESG factors using a calculation of the company's unmanaged ESG risks.

Overall ESG Risk Rating Score*



*A lower score indicates a lower level of unmanaged ESG risk and potential risk to the economic value.


Sustainalytics' ESG Risk Ratings measure a company's exposure to industry-specific material ESG risks and how well a company is managing those risks. This multi-dimensional way of measuring ESG risk combines the concepts of management and exposure to arrive at an absolute assessment of ESG risk. Sustainalytics identifies five categories of ESG risk severity that could impact a company's enterprise value.

Negligible	Low	Medium	High	Severe
0 - 10	10 - 20	20 - 30	30 - 40	40+

CARBON INTENSITY

Carbon intensity is a metric used to compare company emissions across industries. The absolute emissions is divided by total earnings with the figure expressed in tonnes of carbon dioxide equivalent per million USD of total revenue.





FOSSIL FUEL

Fossil Fuel Involvement measures the percentage of earnings that companies get from thermal coal extraction, coal-based power generation, oil and gas production, oil and gas based power generation, and oil and gas related products and services.

Weighted Average %



Note on Calculation of Sustainability Characteristics:

ESG metrics data sourced from Sustainalytics (Powered by Sustainalytics).

ESG risk scores and carbon metrics are currently calculated for Shares and Corporate Bonds only which represent 68.1% of the total portfolio. This reflects the majority (but potentially not all) of the Global Shares and Corporate Bonds in the portfolio.

ADDITIONAL INFORMATION - SUSTAINABLE FINANCE DISCLOSURE REGULATION ("SFDR")

As this fund has been categorised as meeting the provisions set out in Article 8 of the EU SFDR, more information on what the sustainability related ambitions of the fund are and how the sustainability related ambitions of the fund are met can be found on the website:

https://www.irishlife.ie/investments/sfdr/

Information is correct as at 31 May 2024

Copyright © (2022) Sustainalytics. All rights reserved. This fact sheet contains information developed by Sustainalytics. Such information and data are proprietary of Sustainalytics and/or its third-party suppliers (Third Party Data) and are provided for informational purposes only. They do not constitute an endorsement of any product or project, nor an investment advice and are not warranted to be complete, timely, accurate or suitable for a particular purpose. Their use is subject to conditions available at https://www.sustainalytics.com/legal-disclaimers.

Irish Life Investment Managers are recognised internationally for their expertise, innovation and track record:

- -INVESTMENT MANAGER OF THE YEAR Irish Pensions Awards 2022
- -RISK MANAGEMENT PROVIDER OF THE YEAR Irish Pensions Awards 2021
- -EXCELLENCE IN DC AWARDS Irish Pensions Awards 2020
- -PASSIVE MANAGER OF THE YEAR European Pensions Awards 2018

To find out more about our fund range and to view the latest market and fund manager updates please visit: http://www.irishlife.ie

